Oak Creek Police Department Crime Analysis Report May 2024



Daniel Carranco Crime Analyst




Table of Content

| Narrative Report: | 3 |
|---|----|
| Monthly Comparison: | 4 |
| Property Damage Motor Vehicle Accident (PDO): | 5 |
| Theft: | 8 |
| Theft from Vehicle: | 10 |
| Vehicle Theft: | 11 |

TO: Oak Creek Police Department

FROM: Crime Analyst, Daniel Carranco

SUBJECT: Crime Analysis Report, May 2024

During the month of May, the Oak Creek Police Department responded to 2,176 calls for service. This is an 2% increase compared to the previous month of April, and an 19% decrease compared to May of 2023. 522 reports came from the East Side, 856 came from the West Side, and 689 came from the city center.

This report will look at the following calls for service: Property Damage Motor Vehicle Accidents, Theft, Theft from Vehicle, and Vehicle Theft.

Property Damage Motor Vehicle Accident (PDO)

There were 65 reports of PDO during the month of May. This is a 14% increase compared to the previous month of April. The top five contributing factors are listed from greatest to least: Following to Close, Inattentive Driving, Failure to Yield, Failure to Control Vehicle, Unsafe Lane Change.

There was 1 fatal accident during this month.

(Reference pages 5-7 for graphic representation)

Theft

There were 38 thefts during the month of May. This is a 28% decrease compared to the previous month of April.

(Reference pages 8-9 for graphic representation)

Theft from Vehicle

There were 14 theft from vehicles during the month of May. This is a 40% increase compared to the previous month of April. Of the 14 thefts, 7 locked vehicles were forcefully entered, 4 unlocked/opened vehicle were entered, 2 license plates were stolen, and 1 catalytic converter was removed from a vehicle.

(Reference page 10 for graphic representation)

Vehicle Theft

There were 6 vehicle thefts during the month of May. This is a 33% decrease compared to the previous month of April.

(Reference page 11 for graphic representation)

Monthly Comparison:

| Group A Offense | 4/1-30 | 5/1-31 | %Change |
|-----------------------------|--------|--------|---------|
| Homicide | 0 | 0 | |
| Sex Assaults | 0 | 1 | |
| Aggravated Assault | 2 | 4 | +100% |
| Simple Assault | 15 | 11 | -26% |
| Intimidation | 3 | 1 | -66% |
| Robbery | 1 | 0 | |
| Burglary | 1 | 2 | +100% |
| Shoplifting | 33 | 18 | -45% |
| Theft from Vehicle | 10 | 9 | -10% |
| Vehicle Theft | 7 | 8 | +14% |
| Arson | 0 | 0 | |
| All Other Thefts | 14 | 10 | -28% |
| Fraud | 6 | 6 | |
| Prostitution | 4 | 6 | +50% |
| Human Trafficking | 0 | 0 | |
| Drug Violation | 35 | 30 | -14% |
| Criminal Damage to Property | 5 | 9 | +80% |
| Weapon Law Violation | 6 | 4 | -33% |

Group B Offenses

| Disorderly Conduct | 24 | 30 | +25% |
|-----------------------------|-----|-----|------|
| Driving Under the Influence | 11 | 8 | -27% |
| Domestic Violence | 11 | 11 | |
| Liquor Law Violation | 5 | 1 | -80% |
| Motor Vehicle Accident | 59 | 63 | +6% |
| Trespass | 0 | 1 | |
| Traffic Stop | 304 | 379 | +24% |

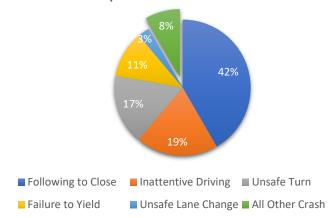


Oak Creek Police Department Monthly Crime Report

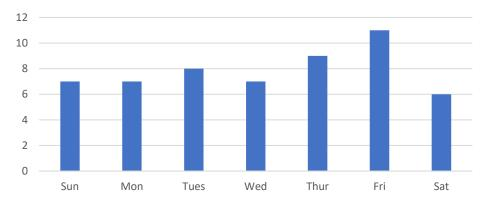
5/1-31/2024

PDO:

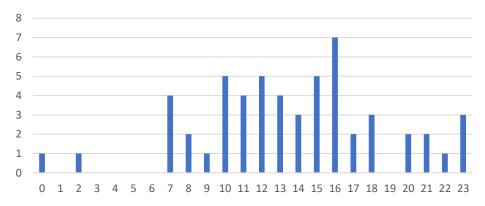
Top 5 Cause for Crash



Day of Week Reported



Time of Day Reported

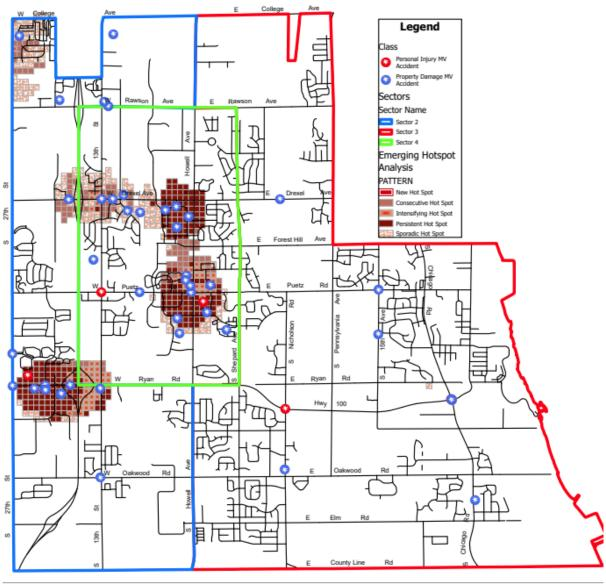


City of Oak Creek



Oak Creek Police Department Monthly Crime Report 5/1-31/2024

Crash Locations:





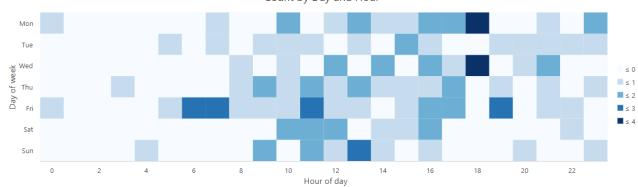


Oak Creek Police Department Monthly Crime Report 5/1-31/2024

PDO and PI Heat Chart by Area (1/1-4/30/2024):

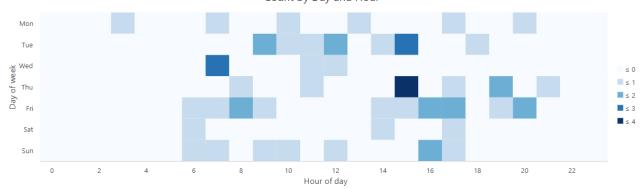
Area 2:

Count by Day and Hour



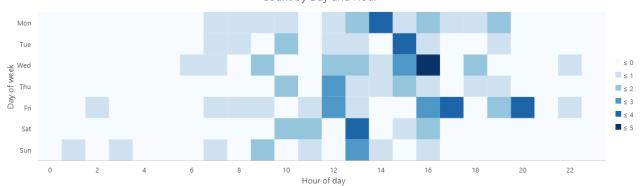
Area 3:

Count by Day and Hour



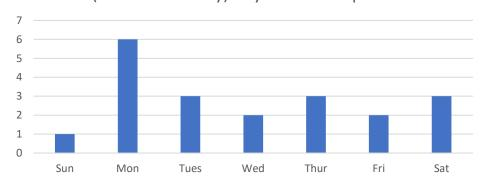
Area 4:

Count by Day and Hour

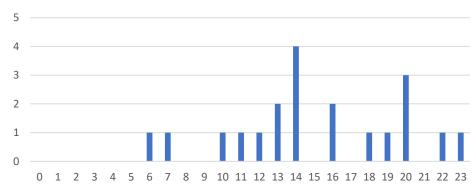


Theft

(Retail Theft Only) Day of Week Reported



(Retail Theft Only) Time of Day Reported



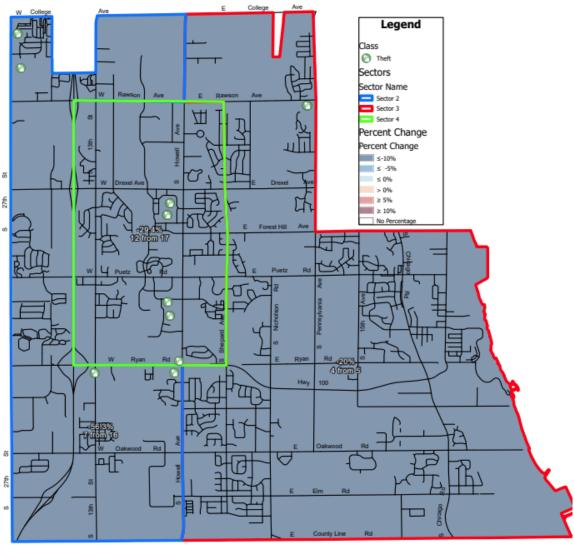
^{***} Reported retail thefts adjusted to show thefts happening in real time ***

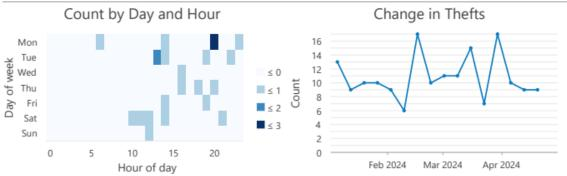


Oak Creek Police Department Monthly Crime Report

5/1-31/2024

Retail Theft Locations:





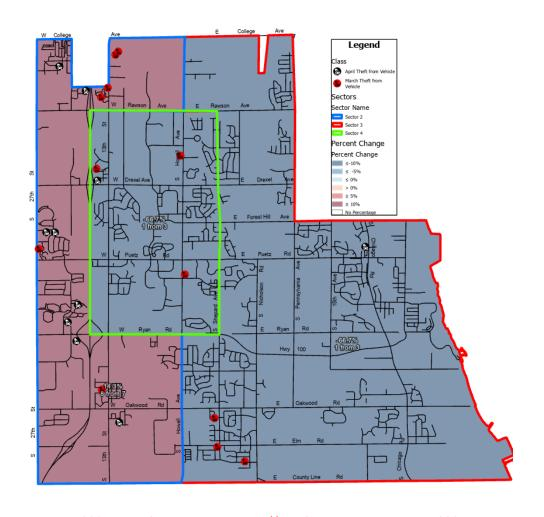
*** Employee theft removed and Delayed Reports adjusted to show actual ***

*** time of day and day of week when retail thefts occurred ***

Theft from Vehicle:



Theft from Vehicle Locations:



Vehicle Theft:

Vehicle Theft Locations:

