

Oak Creek Police Department Crime Analysis Report February 2024



Daniel Carranco Crime Analyst




Table of Content

Narrative Report:	3
Monthly Comparison:	4
Property Damage Motor Vehicle Accident (PDO):	5
Theft:	8
Theft from Vehicle:	10
Vehicle Theft:	11

TO: Oak Creek Police Department

FROM: Crime Analyst, Daniel Carranco

SUBJECT: Crime Analysis Report, February 2023

During the month of February, the Oak Creek Police Department responded to 1,974 calls for service. This is an 4% decrease compared to the previous month of January, and an 8% decrease compared to February of 2023. 441 reports came from the East Side, 847 came from the West Side, and 600 came from the city center.

This report will look at the following calls for service: Property Damage Motor Vehicle Accidents, Theft, Theft from Vehicle, and Vehicle Theft.

Property Damage Motor Vehicle Accident (PDO)

There were 63 reports of PDO during the month of February. This is a 14% decrease compared to the previous month of January. The top five contributing factors are listed from greatest to least: Following to Close, Failure to Yield, Inattentive Driving, Unsafe Turn, and Failure to Control Vehicle.

There were no fatal accidents during this month.

(Reference pages 5-7 for graphic representation)

Theft

There were 46 thefts during the month of February. This is a 6% decrease compared to the previous month of January.

(Reference pages 8-9 for graphic representation)

Theft from Vehicle


There were 6 theft from vehicles during the month of February. This is a 200% increase compared to the previous month of January. Of the 6 thefts, 4 unlocked/opened vehicles were entered, 1 catalytic converter was stolen, and 1 bumper was stolen from a vehicle.

(Reference page 10 for graphic representation)

Vehicle Theft

There were 4 vehicle thefts during the month of February. This is a 100% increase compared to the previous month of January.

(Reference page 11 for graphic representation)




Monthly Comparison:

Group A Offense	1/1-31	2/1-/29	%Change
Homicide	0	0	
Sex Assaults	3	3	
Aggravated Assault	2	0	
Simple Assault	12	12	
Intimidation	2	12	+500%
Robbery	2	2	
Burglary	4	2	-50%
Shoplifting	14	22	+57%
Theft from Vehicle	3	1	-66%
Vehicle Theft	4	3	-25%
Arson	0	0	
All Other Thefts	10	8	-20%
Fraud	8	9	+12%
Prostitution	0	0	
Human Trafficking	0	0	
Drug Violation	36	34	-5%
Criminal Damage to Property	8	12	+50%
Weapon Law Violation	6	5	-16%

Group B Offenses

Disorderly Conduct	23	14	-39%
Driving Under the Influence	2	7	+250%
Domestic Violence	10	16	+60%
Liquor Law Violation	1	2	+100%
Motor Vehicle Accident	78	70	-10%
Trespass	3	3	
Traffic Stop	304	322	+5%

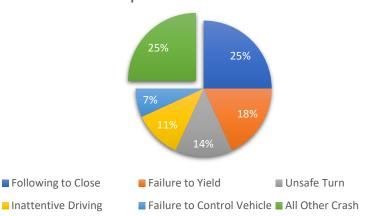




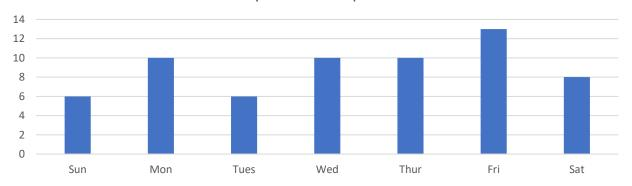
Monthly Crime Report 2/1-29/2024

PDO:

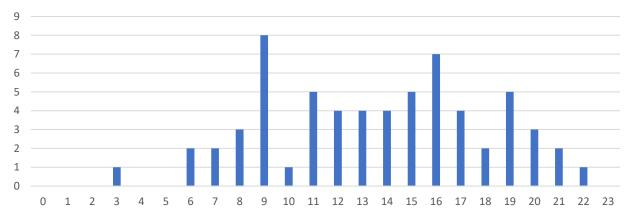
Top 5 Cause for Crash



Day of Week Reported



Time of Day Reported

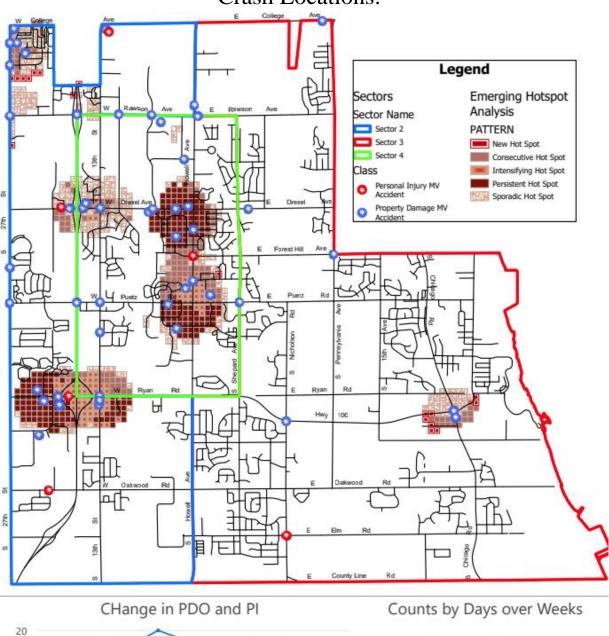


City of Oak Creek

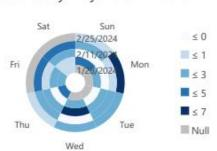


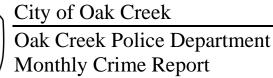
Oak Creek Police Department Monthly Crime Report 2/1-29/2024

Crash Locations:









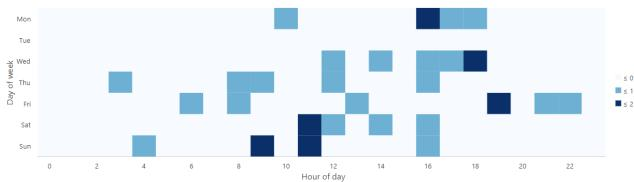
2/1-29/2024



PDO and PI Heat Chart by Area (February):

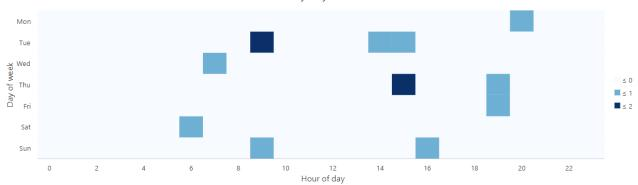
Area 2:

Count by Day and Hour



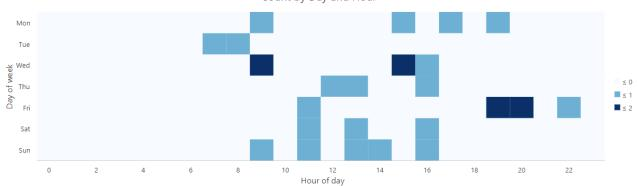
Area 3:

Count by Day and Hour



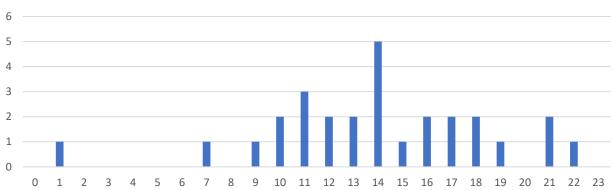
Area 4:

Count by Day and Hour

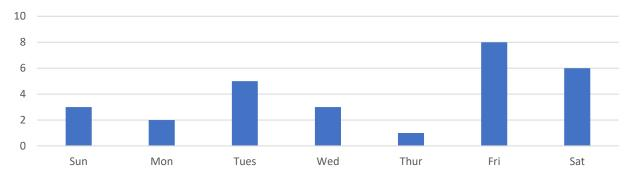


Theft

(Retail Theft Only) Time of Day Reported



(Retail Theft Only) Day of Week Reported

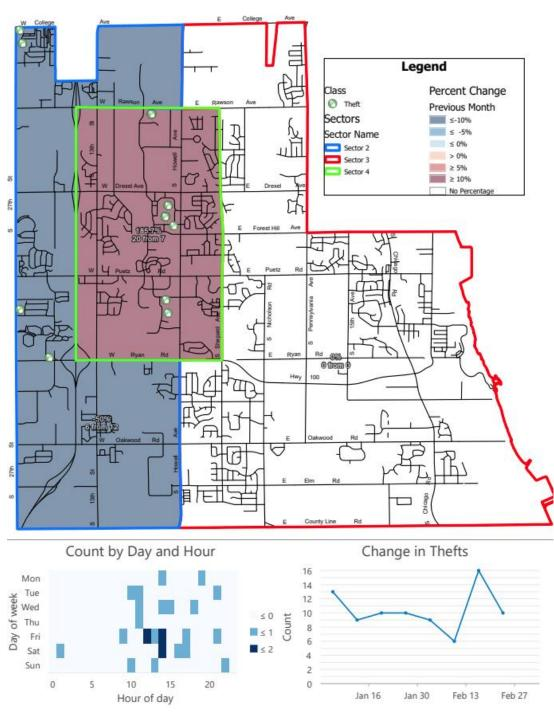




Oak Creek Police Department Monthly Crime Report

2/1-29/2024

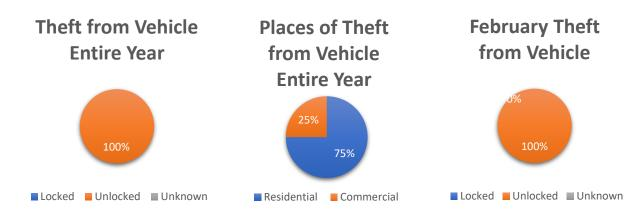
Retail Theft Locations:



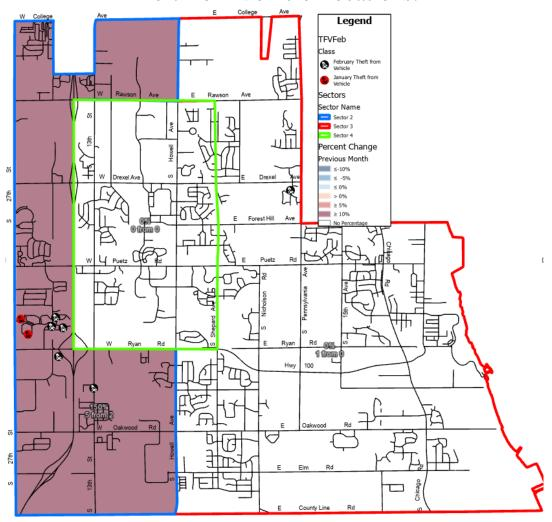
*** Employee theft removed and Delayed Reports adjusted to show actual ***

*** time of day and day of week when retail thefts occurred ***

Theft from Vehicle:



Theft from Vehicle Locations:



Vehicle Theft:

Vehicle Theft Locations:

