

Oak Creek Police Department

Crime Analysis Report

February 2023



Daniel Carranco Crime Analyst



# Table of Content

| Narrative Report:                             | 3  |
|---|----|
| Monthly Comparison:                           | 4  |
| Property Damage Motor Vehicle Accident (PDO): | 5  |
| Theft:  | 8  |
| Theft from Vehicle:                           | 10 |
| Vehicle Theft:                                | 11 |



TO: Oak Creek Police Department

FROM: Crime Analyst, Daniel Carranco

SUBJECT: Crime Analysis Report, February 2023

During the month of February, the Oak Creek Police Department responded to 2,162 calls for service. This is an 8% decrease compared to the previous month of January, and a 11% increase compared to February of 2022. 472 incidents came from the East Side, 938 came from the West Side, and 666 came from the city center.

This report will look at the following calls for service: Property Damage Motor Vehicle Accidents, Theft, Theft from Vehicle, and Vehicle Thefts

### **Property Damage Motor Vehicle Accident (PDO)**

There were 47 reports of PDO during the month of February. This is a 47% decrease compared to the previous month of January. The top five contributing factors are listed from greatest to least: Following to Close, Failure to Control Vehicle, Failure to Yield, Inattentive Driving, and Red-Light Violation.

There were no fatal accidents during this month.

### (Reference pages 5-7 for graphic representation)

### **Theft**

There were 47 thefts during the month of February. This is a 42% decrease compared to the previous month of January.

#### (Reference pages 8-9 for graphic representation)

### Theft from Vehicle

There were 8 thefts from vehicles during the month of February. This is a 300% increase compared to the previous month of January. Of the 8 thefts, 6 catalytic converters were stolen, 1 license plate was removed from a vehicle, and 1 locked vehicle was forcefully entered.

#### (Reference page 10 for graphic representation)

### Vehicle Theft

There were 6 vehicle thefts during the month of February. This is a 20% increase compared to the previous month of February. Of the six vehicle thefts, 3 were residential and 3 were commercial.

### (Reference page 11 for graphic representation)

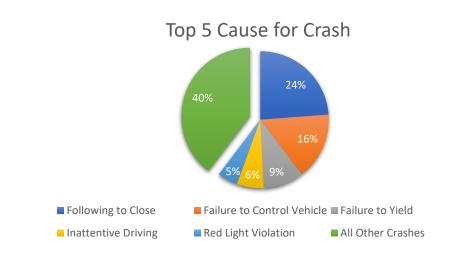


# Monthly Comparison

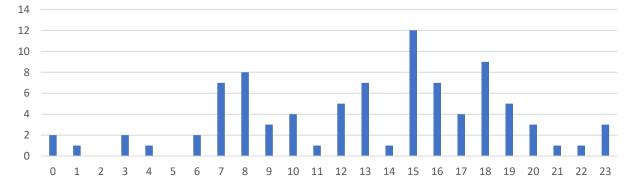
| Group A Offense             | 1/1-31 | 2/1-/28 | %Change |  |
|-----------------------------|--------|---------|---------|--|
| Homicide                    | 0      | 0       |         |  |
| Sex Assaults                | 2      | 5       | +150%   |  |
| Aggravated Assault          | 3      | 1       | -66%    |  |
| Simple Assault              | 13     | 7       | -46%    |  |
| Intimidation                | 4      | 3       | -25%    |  |
| Robbery                     | 2      | 0       |         |  |
| Burglary                    | 2      | 0       |         |  |
| Shoplifting                 | 38     | 22      | -42%    |  |
| Theft from Vehicle          | 2      | 2       |         |  |
| Vehicle Theft               | 6      | 4       | -33%    |  |
| Arson                       | 0      | 0       |         |  |
| All Other Thefts            | 18     | 17      | -5%     |  |
| Fraud                       | 11     | 10      | -9%     |  |
| Prostitution                | 2      | 0       |         |  |
| Human Trafficking           | 0      | 0       |         |  |
| Drug Violation              | 45     | 39      | -13%    |  |
| Criminal Damage to Property | 7      | 7       |         |  |
| Weapon Law Violation        | 5      | 3       | -40%    |  |
| Group B Offenses            |        |         |         |  |
| Disorderly Conduct          | 28     | 23      | -17%    |  |
| Driving Under the Influence | 6      | 8       | +33%    |  |
| Domestic Violence           | 8      | 6       | -25%    |  |
| Liquor Law Violation        | 0      | 1       |         |  |
| Motor Vehicle Accident      | 103    | 97      | -5%     |  |
| Trespass                    | 5      | 0       |         |  |
| Traffic Stop                | 421    | 364     | -13%    |  |

### Oak Creek Police Department Monthly Crime Report 2/1-28/2023

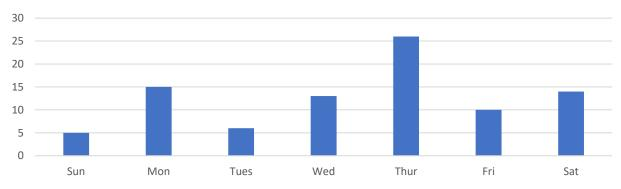




### Time of Day Reported



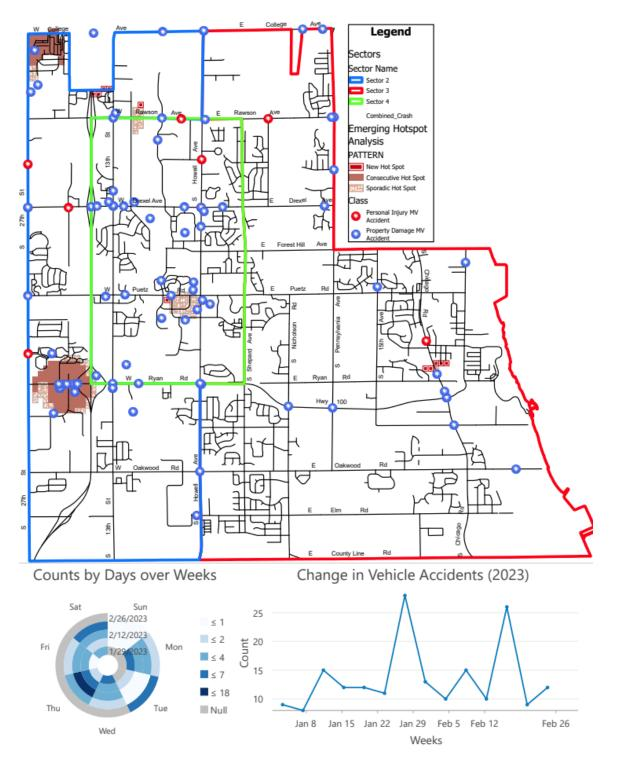






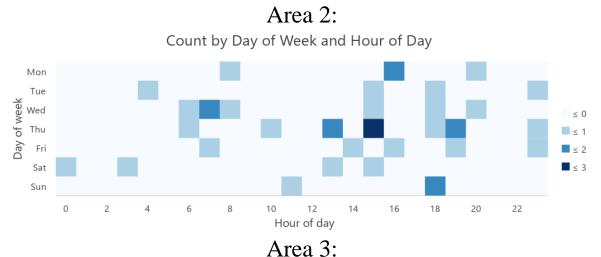
Oak Creek Police Department Monthly Crime Report 2/1-28/2023

Crash Locations:

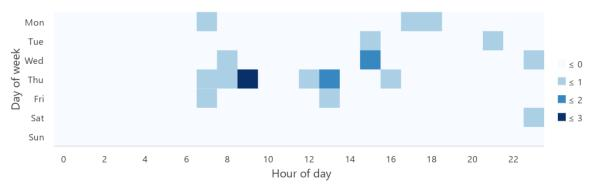


Oak Creek Police Department Monthly Crime Report 2/1-28/2023

# PDO Heat Chart by Area:

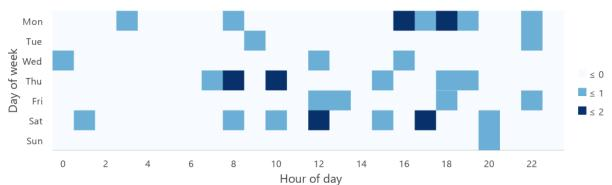


Count by Day of Week and Hour of Day



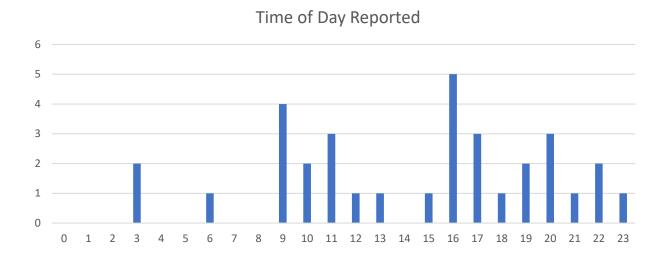
Area 4:

Count by Day of Week and Hour of Day

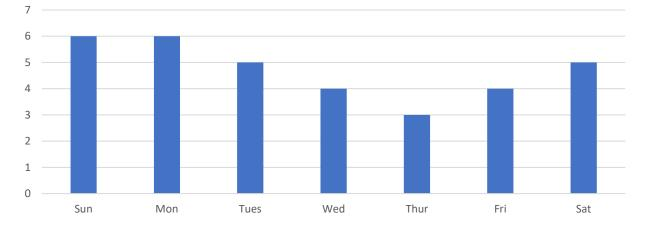




# Theft



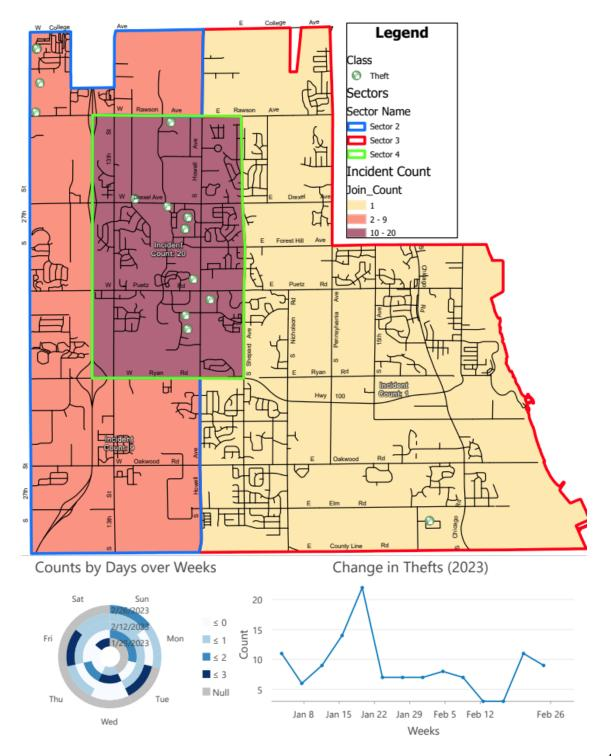
Day of Week Reported





Oak Creek Police Department Monthly Crime Report 2/1-28/2023

# Theft Locations:

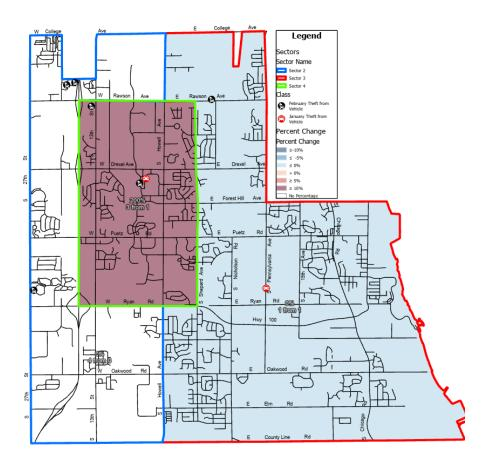




## Theft from Vehicle:



# Theft from Vehicle Locations:





Oak Creek Police Department Monthly Crime Report 2/1-28/2023

Vehicle Theft:

# Vehicle Theft Locations:

