

Oak Creek Police Department Monthly Report 08/01-08/31/2020

## Oak Creek Police Department

## Crime Analysis Report

August 2020



Daniel Carranco Crime Analyst



### Oak Creek Police Department Monthly Report 08/01-08/31/2020

## Table of Content

Narrative Report	3
Monthly Comparison	5
Property Damage Motor Vehicle Accident (PDO): Appendix A	6
Burglary: Appendix B	8
Theft: Appendix C	9
Theft from Vehicle: Appendix D	10
Vehicle Theft: Appendix E	12



TO: Oak Creek Police Department

FROM: Crime Analyst, Daniel Carranco

SUBJECT: Crime Analysis Report, August 2020

During the Month of August, the Oak Creek Police Department responded to 2,341 calls. This is a 1% decrease compared to the previous month of July and a 53% decrease compared to August of 2019. 709 incidents came from the East Side, 1,380 came from the West Side, 130 came from the entire city, and 120 were unspecified.

This report will look at the following calls: Property Damage Motor Vehicle Accidents, Burglaries, Theft, Theft from Vehicle, and Vehicle Thefts

### Property Damage Motor Vehicle Accident (PDO)

There were 72 reports of PDO during the month of August. This was a 26% increase compared to the month of July. The top five contributing factors are listed from greatest to least: Following to Close, Inattentive Driving, Failure to Control Vehicle, Hit Parked Vehicle, and Unsafe Backing.

19 occurred on the East Side, 40 occurred on the West Side, 2 occurred throughout the Entire City, and 11 were Unspecified.

There were no fatal accidents during this month.

### (Reference Appendix A for graphic representation)

### **Burglaries**

There were 6 burglaries that occurred in Oak Creek. This is a 14% decrease compared to the previous month of July. Of the 6 burglaries, 4 were commercial and 2 were residential

### (Reference Appendix B for graphic representation)

### <u>Theft</u>

There were 65 thefts during the month of August. This is an 41% increase compared to the previous month of July.

#### (Reference Appendix C for graphic representation)



### Theft from Vehicle

There were 17 theft from vehicles during the month of August. This is a 51% decrease compared to the previous month of July.

Of the 17 thefts, there were 3 incidents of theft of catalytic converter, and 2 theft of license plates. 6 vehicles were unlocked, 2 were unknown and 2 were locked.

### (Reference Appendix D for graphic representation)

### Vehicle Theft

There were 6 vehicle thefts during the month of August. This is a 14% decrease compared to the previous month of July. 1 of the 6 vehicle thefts was done by someone that the owner knew and 2 of the 6 were recovered. 1 of the vehicle thefts reported was a trailer that was taken at a residence driveway and two were cancelled. 2 of the vehicles were taken because vehicle was unlocked and key was in vehicle.

### (Reference Appendix E for graphic representation)



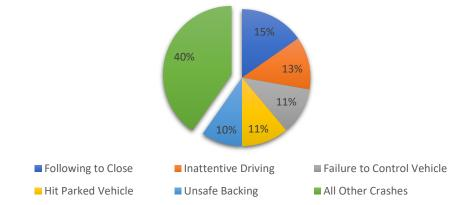
# Monthly Comparison

CFS	July	August	Change
Animal Complaint	43	42	-2%
Animal Bite Complaint	4	4	
Battery	2	2	
Child Abuse	0	4	
Criminal Damage to Property	16	14	-12%
UCSA Investigation	6	3	-50%
UCSA Possession	34	32	-5%
Domestic Violence	3	14	+366%
Fraud	36	24	-33%
Operating While Intoxicated	9	16	+77%
Disorderly Conduct	72	57	-20%
Sexual Assault	2	2	
Suspicious Activity	108	144	+33%
PDO	57	72	+26%
Theft	46	65	+41%
Theft from Vehicle	35	17	-51%
Vehicle Theft	7	6	-14%
Burglaries	7	6	-14%
Prostitution	1	0	
Total	488	524	+7%

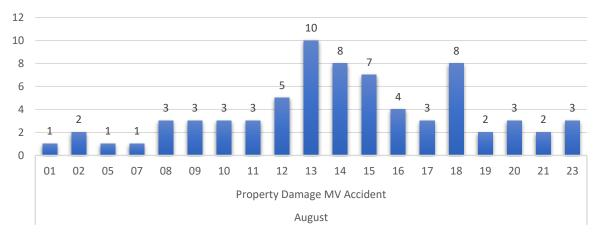


## PDO: Appendix A

### Top 5 Cause for Crash



### **Time of Day Reported**



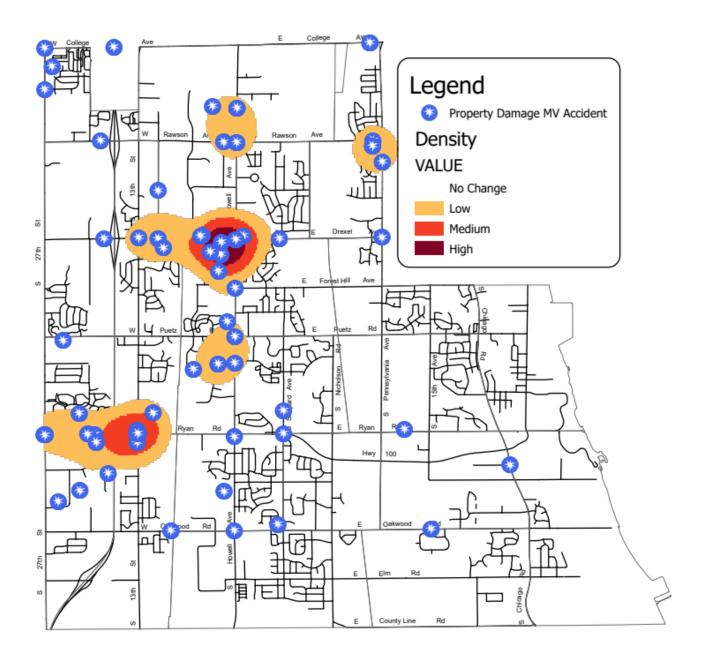
### Day of Week Reported





### Oak Creek Police Department Monthly Report 08/01-08/31/2020

## **Crash Locations**

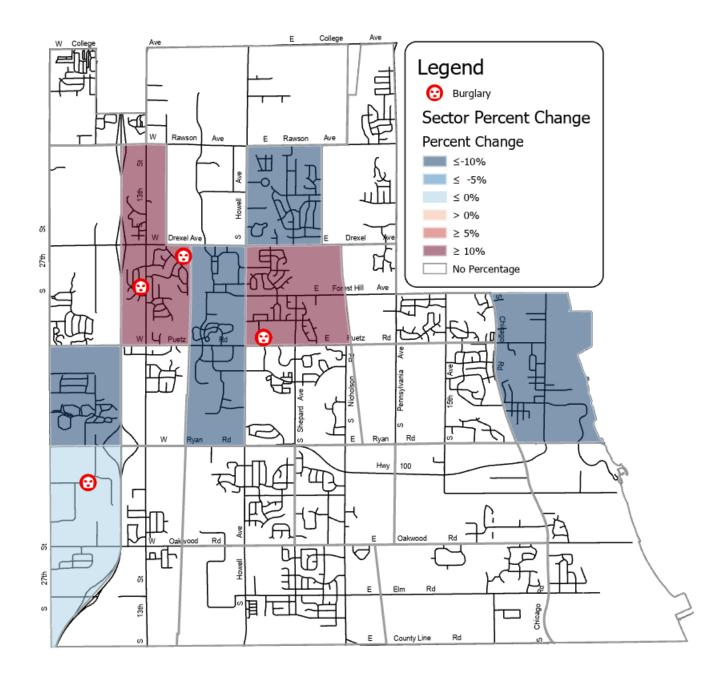




Oak Creek Police Department Monthly Report 08/01-08/31/2020

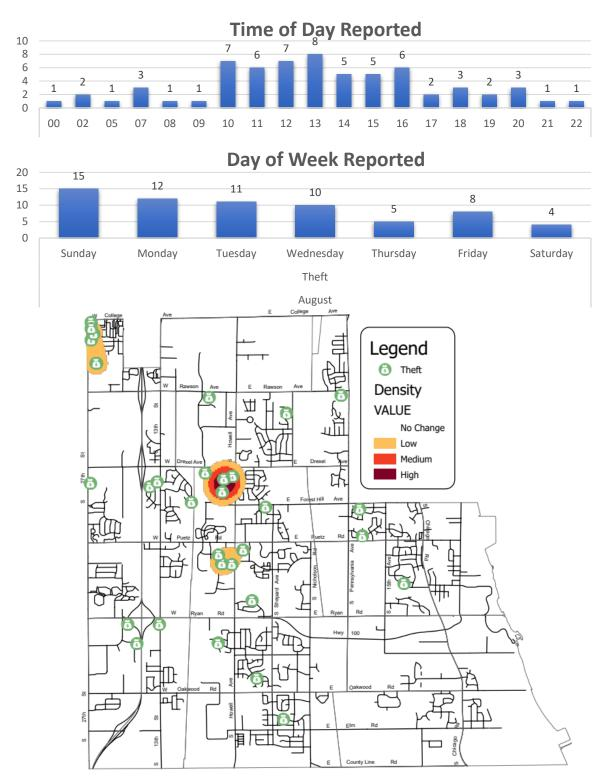
## Burglary: Appendix B

## **Burglary Locations:**





## Theft: Appendix C





## Theft from Vehicle: Appendix D

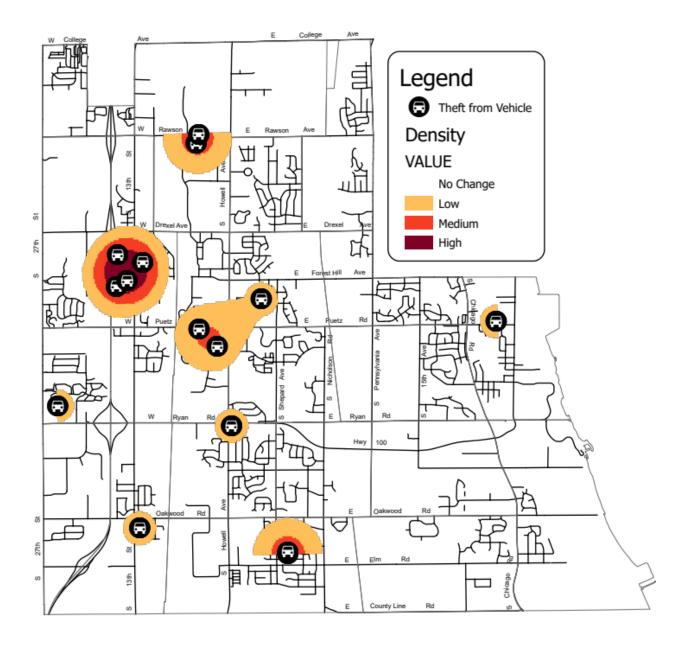


#### 7 6 6 5 4 3 3 3 3 2 2 1 0 Sunday Monday Thursday Friday Saturday Theft from Vehicle August **Theft from Vehicle Places of Theft August Theft** Entire Year 2020 from Vehicle from Vehicle 20% 8% 20% 28% 64% ■ Locked ■ Unlocked ■ Unknown ■ Locked ■ Unlocked ■ Unknown Residential Commercial

## Day of Week Reported



## Theft from Vehicle Locations





Oak Creek Police Department Monthly Report 08/01-08/31/2020

## Vehicle Theft: Appendix E

## Vehicle Theft Locations

